IHB industrial high bay LED luminaires

The IHB LED family

IHB LED luminaires are the perfect replacement for 250-1,500+ watt HID and 2-10 lamp T8, T12 and T5HO fluorescent high bay fixtures. Designed for locations requiring continuous and consistent light levels, requiring frequent on-and-off of lights and that are difficult to re-lamp.

Applications:

- Locations requiring continuous and consistent light levels
- Areas requiring frequent on-and-off of lights
- Areas that are difficult to re-lamp or that cause production to be stopped during the lamp maintenance process
- Ordinary clean, light industrial production facilities, packaging facilities and warehouses

Features:

- High efficacy: up to 117 LPW
- 80 CRI
- Up to 67% energy savings over traditional HID fixtures
- Complete portfolio replaces 250-1,500+ watt HID and 2-8 lamp T8, T12 and T5HO fluorescent lamps
- Customer payback of 1-3 years and lower total cost of ownership compared to HID and fluorescent lighting
- Versatile mounting options
- Optional 0-10V dimming capabilities
- · Damp location rated
- Operating ambient: -40°C to +60°C♠
- 5 year fixture warranty

Certifications and compliances:

- UL1598 Luminaires
- UL8750 LED
- cULus
- Damp locations
- DesignLights Consortium® Qualified (some models are not DLC qualified)

Standard materials:

- Housing and heat sinks anodized aluminum
- LED assembly polycarbonate
- Lens tempered glass or polycarbonate

Mounting options:

- 3/4" pendant mount
- Jack chain
- · Aircraft cable

Weights:

Model	Lbs.	Kg.	
IHB16L	17.00	7.71	
IHB24L	27.00	12.25	
IHB32L	36.00	16.33	
IHB48L	54.00	24.49	
IHB64L	74.00	33.57	

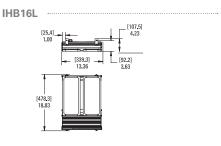


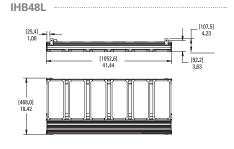
Electrical ratings:

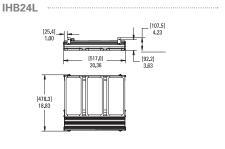
Equivalent luminalies		aires	_	At 12		_		
Model	HID	Fluorescent	Voltage	PF	THD	Watts	Lumens G	Efficacy
IHB16L	250W-500W	4-lamp T5H0	120	0.99	8%	145	16,900	117
IHB24L	400W-750W	4- to 6-lamp T5HO	120	0.99	7%	216	25,350	117
IHB32L	500W-1000W	6- to 8-lamp T5HO	120	0.99	8%	289	33,800	117
IHB48L	750W-1500W	8- to 10-lamp T5H0	120	0.99	8%	436	50,700	116
IHB64L	1000W-1500W+	10-lamp T5H0	120	0.99	8%	582	67,600	116

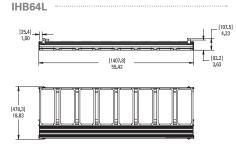
A+ 120V

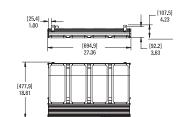
Dimensions:











A5 year warranty at 40°C average operating ambient temperature.

• Approved models include: IHB16L/UNV1; IHB16L/UNV34; IHB24L/UNV1; IHB42L/UNV34; IHB32L/UNV1; IHB32L/UNV34; IHB32L/UNV34; IHB48L/UNV34; IHB64L/UNV34; IHB64L

@Preliminary typical values (+/- 10%); data subject to change. 8L option available; consult factory for availability.

IHB32L



Reliable high bay solutions. IHB LED luminaires are engineered to provide maintenance-free performance while delivering long life and high lumen performance.



Increased efficiency and durability

- Up to 117 lumens per watt
- Up to 67% energy savings over traditional HID fixtures

Multiple lens options

- · Tempered, clear glass lens standard
- Diffused glass and clear or diffused polycarbonate lens options available



Full portfolio of high bay solutions

 Complete portfolio replaces 250-1500+ watt HID and 2- to 10-lamp T8, T12 and T5HO fluorescent lamps

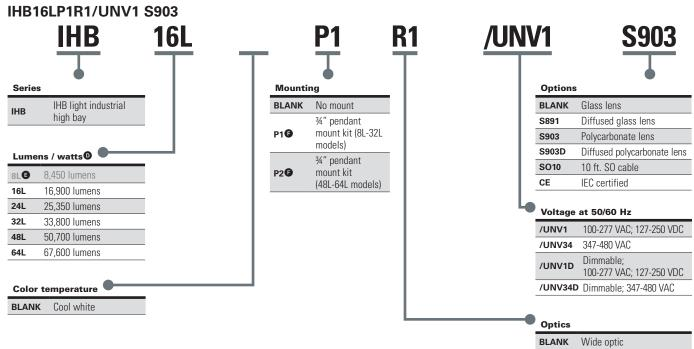


Superior thermal management

 Aluminum heat sinks designed to provide long life performance

Ordering information:

Part number example



Accessories:

Mounting kits (ordered separately)

3/4" pendant mount kit (8L-32L)
3/4" pendant mount kit (48L-64L)
3/4" pendant mount kit for use with dust cover (8L-32L)
3/4" pendant mount kit for use with dust cover (48L-64L)
48" jack chain kit
72" jack chain kit
96" jack chain kit
120" jack chain kit
144" jack chain kit
40" aircraft cable kit
80" aircraft cable kit
120" aircraft cable kit
180" aircraft cable kit

Dust cover kits (ordered separately)

IHB8L DC1 KIT	IHB8L dust cover kit, fully enclosed (1.2 lbs.)
IHB16L DC1 KIT	IHB16L dust cover kit, fully enclosed (1.6 lbs.)
IHB24L DC1 KIT	IHB24L dust cover kit, fully enclosed (2.5 lbs.)
IHB32L DC1 KIT	IHB32L dust cover kit, fully enclosed (3.3 lbs.)
IHB48L DC1 KIT	IHB48L dust cover kit, fully enclosed (5.0 lbs.)
IHB64L DC1 KIT	IHB64L dust cover kit, fully enclosed (6.4 lbs.)
IHB8L DC2 KIT	IHB8L dust cover kit, open ended (2.4 lbs.)
IHB16L DC2 KIT	IHB16L dust cover kit, open ended (2.7 lbs.)
IHB24L DC2 KIT	IHB24L dust cover kit, open ended (3.4 lbs.)
IHB32L DC2 KIT	IHB32L dust cover kit, open ended (4.1 lbs.)
IHB48L DC2 KIT	IHB48L dust cover kit, open ended (6.8 lbs.)
IHB64L DC2 KIT	IHB64L dust cover kit, open ended (8.6 lbs.)

- Typical values (+/- 10%); data subject to change.
- BL option available; consult factory for availability.
- Not for use with dust covers. Order dust cover and matching pendant mount separately.
- **G**8L and 24L models (24L model uses a single 75W and a single 150W driver).
- 16L, 24L, 32L, 48L and 64L models (24L model uses a single 75W and a single 150W driver).

Replacement drivers (ordered separately)

100-277 VAC; 127-250 VDC	
IHB UNV1D 75W DRIVER KIT® IHB UNV1D 150W DRIVER KIT®	Dimmable, 75W replacement driver Dimmable, 150W replacement driver
347-480 VAC	
IHB UNV34D 75W DRIVER KIT® IHB UNV34D 150W DRIVER KIT®	Dimmable, 75W replacement driver Dimmable, 150W replacement driver

R1

Aisle optic

Occupancy sensors (ordered separately)

Kit	Sensor lens	Mounting height (ft.)	Max. coverage diameter (ft.)	Light fixture
IHB C1 KIT	FSP-L2	8	48	8L
IHB C2 KIT	FSP-L3	20	40	16L, 24L, 32L, 48L, 64L
IHB C3 KIT	FSP-L4	40	60	48L, 64L
IHB C4 KIT	FSP-L7	40	100	48L, 64L
REMOTE CONTROL 1		Occupancy s	ensor remote contr	ol

Lens guard (ordered separately)

Lens guard (specify quantity; order one guard per 8L n see table below)	module,
---	---------

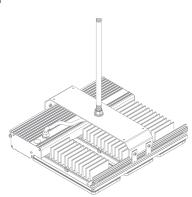
Model	Quantity
IHB8L	1
IHB16L	2
IHB24L	3

Model	Quantity
IHB32L	4
IHB48L	6
IHB64L	8




IHB industrial high bay **LED** luminaires

Mounting options:



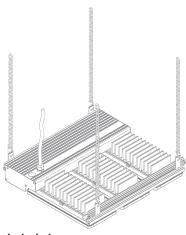
Pendant mount

- P1 and P2 for use without dust cover; can be ordered separately or factory installed
- P3 and P4 for use with dust cover



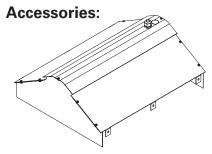
Aircraft cable

- Ships separately from fixture
- For mounting with or without dust cover

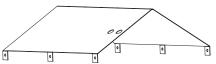


Jack chain

- Ships separately from fixture
- For mounting with or without dust cover



Fully enclosed dust cover

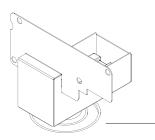


Open ended dust cover

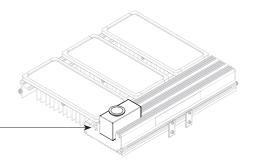


Dust covers

- Ship separately from fixture
- For pendant mount, use IHB P3 KIT (8L-32L models); IHB P4 KIT (48L-64L models)

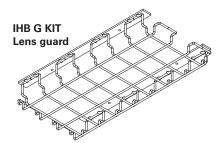


IHB CX KIT Occupancy sensor



Occupancy sensor and remote

- Ships separately from fixture; installation required
- Photocell and occupancy sensor customizable with remote control
- Remote control sold separately; only one required to program multiple light fixtures



Lens guards

- Ship separately from fixture
- Order quantity differs by model

Model	Quantity
IHB8L	1
IHB16L	2
IHB24L	3

Model	Quantity
IHB32L	4
IHB48L	6
IHB64L	8

