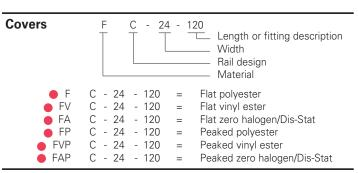
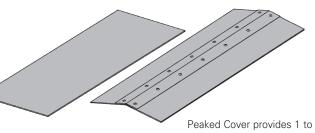
Covers

Material Thickness: .090" (2.3) Cover Length: 10' (3m)

Standard Mounting Hardware: (10 each) #10 x 3/4" stainless, self drilling screws provided with each section





Peaked Cover provides 1 to 3.7 pitch Peaked covers available for straight sections only. No Hardware provided.

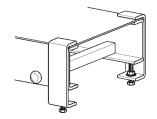
Quantity of Standard Cover Clamps Required

Straight Section 60" or 72"	. 4 pcs.
Straight Section 120" or 144"	. 6 pcs.
Horizontal/Vertical Bends	. 4 pcs.
Tees	. 6 pcs.
Crosses	. 8 pcs.

Note: When using the Heavy Duty Cover Clamp, only one-half the number of clamps stated above is required.

Standard Cover Clamp

• Furnished in pairs with hardware.

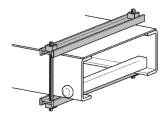


Catalog No.	Side Rail Height		
	in. (mm)		
9(∆)-9013	3 (76)		
9(∆)-9014	4 (101)		
9(∆)-9016	6 (152)		

Heavy Duty Cover Clamp

Recommended for outdoor service.

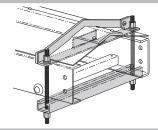
- W = tray width
- Heavy duty cover clamp available for flat covers only



Catalog No.	Side Rail Height		
	in.	(mm)	
9F-W-9034	3	(76)	
9F-W-9044	4	(101)	
9F-W-9064	6	(152)	
9F-W-9084	8	(203)	

Peaked Cover Clamp

• W = tray width



Catalog No.	Side Rail Height	
	in.	(mm)
9F-W-9034P	3	(76)
9F-W-9044P	4	(101)
9F-W-9064P	6	(152)
9F-W-9084P	8	(203)

Thermo Plastic Drive Rivet

- Sold individually.
- Shipped in packages of 25 pcs.



Catalog No.



Material Designations

 (Δ) Insert one of the following material designations when required.

- F = Polyester Resin (Example: 9F-9013) available for all side rail heights
- FV = Vinyl Ester Resin (Example: 9FV-9013) available for all side rail heights
- FA = Zero Halogen/Dis-Stat Resin (Example: 9FA-9016) available for 6" side rail height only





Black = Normal lead-time items
Red = Normally long lead-time items

Dimensions shown in parentheses are in millimeters, unless otherwise specified